# MOOREA FUND - GLOBAL GROWTH ALLOCATION PORTFOLIO

## **Monthly Factsheet**

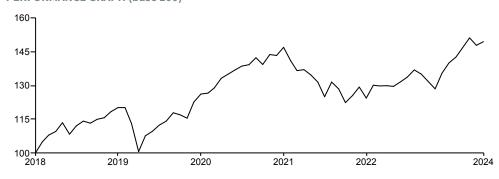
### **INVESTMENT OBJECTIVE**

The investment objective of the fund is to provide mid-term growth to investors from a diversified portfolio of investments. The portfolio will be actively managed, providing an active exposure to fixed income, equities and alternative investments, through mutual fund and direct holding investments picking. The overall risk of the fund is intended to be consistent with that of a dynamic portfolio. The Sub-Fund is actively managed without reference to a benchmark. For the purpose of performance comparison only, the return of the Sub-Fund will be compared to the following benchmarks: MSCI USA, MSCI Europe, MSCI Japan, MSCI Emerging Markets, Ice BofAML Euro Gov, Ice BofAML Euro Corp, Ice BofAML Euro HY, HFRU HF Composite, LBMA Gold Price.

### **PERFORMANCE**

Past performance should not be seen as an indication of future performance.

### **PERFORMANCE GRAPH (base 100)**



### **RETURN**

Cumulative	1 month	3 months	Year-to- date	1 year	3 years *	5 years	Launch*
Fund	1.09%	1.79%	6.70%	13.50%	2.96%	6.63%	4.86%
Calendar Year		2023	2022	2021		2020	2019
Fund		12.49%	-15.26%	16.36%	5.	.01%	20.19%
Calendar Year		2018	2017	2016		2015	2014
Fund		-12.78%	6.58%	-	· ·	-	-

<sup>\*</sup>Annualised performance

### **RISK & VOLATILITY MEASURES**

		Volatility		Beta	Sharpe Ratio
	1 year	3 years *	5 years		
Fund	8.99%	9.80%	10.89%	0.82%	0.20%

Source : Société Générale Private Wealth Management

### **MAY 2024**

**SHARE CLASS RETAIL EUR** 

LU1391859516

Synthetic Risk Indicator (SRI)









Lower potential yield More potential yield

Overall Morningstar rating (2)

\*\*\*\*

Less risky

SFDR

Article 8

Minimum Sustainable Investment

0%

**Morningstar category** 

EUR Aggressive Allocation - Global

Recommended investment horizon

5-7 years

**Fund assets** 

EUR 284.52 M

NAV

EUR 366.62

**Fund base currency** 

EUR

Share class currency

EUF

**Inception date** 

09/05/2016

**Legal Form** 

UCITS Luxembourg SICAV

**Management Company** 

Société Générale Private Wealth Management S.A.

**Manager Name** 

Vincent Delpech

**Valuation / Subscriptions / Redemptions**Daily

Minimum subscription

1 share

Other share classes

One Off Costs

Entry Costs 5.00% Exit Costs 0.00%

Ongoing Costs

Other Costs 2.10%
Transaction Costs 0.20%

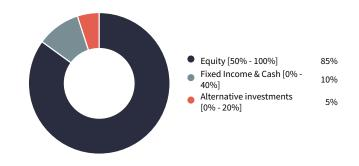
(1) Risk scale from 1 (lowest risk) to 7 (highest risk), the lowest category does not mean a risk-free investment. The risk and reward category shown is not guaranteed to remain unchanged and that the categorisation of the Sub-Fund may shift over time. The prospectus, the KIID (Key Investor Information Document) and annual reports of the Fund are available at www/sgpwm.societegenerale.com and on request at the registered office of Moorea Fund, of the Management Company or of the Custodian Bank.

(2) © 2024 Morningstar, Inc. all rights reserved. The information contained herein: (1) is proprietary to Morningstar and/or its information providers; (2) may not be reproduced or redistributed; and (3) is presented without warranty as to its accuracy, completeness or timeliness. Neither Morningstar nor its information providers shall be liable for any loss or damage arising from the use of this information.

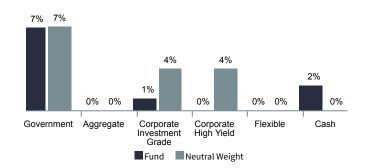
<sup>&</sup>quot;Source : Société Générale Private Wealth Management"

# MOOREA FUND - GLOBAL GROWTH ALLOCATION PORTFOLIO

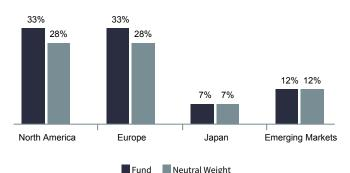
### **ASSET CLASS BREAKDOWN**



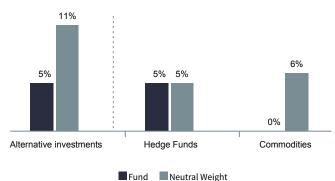
#### **CASH AND FIXED INCOME BREAKDOWN**



### **GEOGRAPHIC EQUITY BREAKDOWN**



### **ALTERNATIVE INVESTMENT BREAKDOWN**



### **PORTFOLIO HOLDINGS**

Equities and similar	85.1%
North America	33.2%
Natixis International U.S. Growth Equity	11.4%
Robeco Capt Growth Funds US Premium Equity	5.0%
Lyxor S&P 500	16.9%
Europe	33.4%
BlackRock GF - Continental European Flexible	6.4%
Lyxor Stoxx Europe 600	16.5%
Invesco Euro Equity Fund	6.8%
COMGEST GWTH EUROPE FUND I EUR	3.8%
Japan	7.0%
Amundi MSCI Japan	7.0%
Emerging	11.5%
MOOREA FUND EMER MARKETS EQUITY	6.0%
SICAV AMUNDI MSCI EMER MARKET ETF	5.5%

Bonds and similar	7.9%
Corporate	1.0%
29 HAUSSMANN EURO CREDIT FCP	1.0%
Government	6.9%
LYXOR EURO GOVERNMENT BOND 10-15Y (DR) UCITS ETF	3.0%
29 HAUSSMANN EURO OBLIGATIONS D'ETATS PART I	3.0%
DNCA INVEST SICAV ALPHA BONDS EUR	0.9%

Alternative investments	5.3%
Event Driven	-
-	-
Global	3.3%
Ishares Physical Gold ETC	3.3%
Long/Short Equity	2.0%
WISDOM TREE ISSUER ICAV WISDOMTREE ARTIFICIAL INTELLIGENCE	2.0%
Cash	2.1%
EUR	2.1%

Source: Société Générale Private Wealth Management as at 31/05/2024.

Actual weighting and investment allocations are subject to change on an ongoing basis and may not be exactly as shown. Investors should understand the different asset classes which make up the strategy as they have different risk characteristics. Investments may be subject to market fluctuations and the price and value of investments and the income derived from them can go down as well as up. Your capital may be at risk and you may not get back the amount you invest. The tax benefits and liabilities will depend on individual circumstances and may change in the future. The content of this document should not be interpreted as an investment service or as investment advice, and under no circumstances is it to be used or considered as an offer or incentive to purchase or sell a particular product. The content is intended for information purposes only and to provide investors with the relevant reference information for any investment decisions. It has no regard to the specific financial objectives of any individual investor, nor may it be construed as legal, accounting or tax advice. Past performance is no indication of future results. Similarly, the present document is not intended as an incentive, offer or solicitation to invest in the asset categories listed herein. Investors are warned that the placing of stock market orders requires a perfect understanding of the markets and their governing legislation. Before investing, they must be aware that certain markets may be subject to rapid fluctuations and are speculative or lacking in liquidity. Accordingly, certain assets or categories of assets listed in the present document may not be appropriate for investors. In certain cases, investments may even bear an indeterminate high risk of loss that exceeds the initial investment made. Investors are therefore urged to seek the advice of their financial advisor or intermediary in order to assess the particular nature of an investment and the risks involved and its compatibility with their individual investment profile a

For Swiss investors: the Sub-Fund has been authorised for public sale by the Commission de Surveillance du Secteur Financier in Luxembourg and for public offering in Switzerland by the Swiss Financial Market Supervisory Authority (shortly 'FINMA'). The prospectus, the KIID (Key Investor Information Document) and annual reports of the Fund are available on the website www.fundinfo.com and can be obtained from our Representative and Paying Agent in Switzerland: Société Générale, Paris, succursale de Zurich, Talacker 50, Case postale 1928, 8021 Zurich.